

Amazfit T-Rex Product Instruction Manual

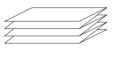
01 Package Contents



Smartwatch with the band × 1



Charging base × 1



Instruction Manual × 1

02 About the Watch

Note: If the watch is powered off and doesn't turn on when you press and hold the power button, the battery may be running low. Please charge the watch and try again.



2

03 Installing the App

The watch works with the Zepp App. The Zepp App helps you control your smartwatch and all its functions

- 1. Press and hold the power button to turn the watch on.
- 2. Scan the QR code on the Instruction Manual with your mobile phone to download the Zepp App to your mobile phone. You can also download the latest version of the Zepp App from the Google Play Store or Apple App store.

Note:

- For a better user experience, please use the most recent version of the Zepp App.
- 2. The operating system needs to be Android 5.0, iOS10.0, or above.

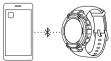


04 Pairing the Watch

- 1. Open the Zepp App on your mobile phone and create an account. Please login if you already have an account
- From the device list, select the watch you want to pair. Finish pairing by following the instructions
 on the app.
- 3. Once the pairing is done, the watch will display the correct time. You can set the other watch functions as needed

Note:

Do not pair the watch directly using your mobile phone's Bluetooth. Follow the steps in the app to pair your watch correctly.

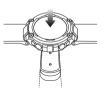


05 Charging the Watch

Only use the original charger to charge your watch. The charging plates on the back of the watch should be aligned with those of the charger. Once the watch begins to charge, the charging indicator will apopear on the screen.

Note:

Only use the original charging base provided in the product package to charge your watch. Also make sure that the charging base is always kept dry.



06 Regulatory Notice

This device complies with part 15 of the FCC Rules. Operation is subject to the following two conditions:

- 1. This device may not cause harmful interference, and
- 2. This device must accept any interference received, including the interference that may cause undesired operation.

ECC ID: 2AC8UA1919

Any changes or modifications that are not expressly approved by the party responsible for the compliance may void the user's authority to operate the device.

6

Note: This device has been tested and found to comply with the limits for a Class B digital device, pursuant to Part 15 of the FCC Rules. These limits are designed to provide reasonable protection against harmful interferences in a residential installation. This device generates, uses, and may radiate radio frequency energy and, if not installed and used in accordance with the instructions, may cause harmful interference to radio communications. However, there is no guarantee that interference will not occur in a particular installation. If this product does cause harmful interference to radio or television reception, which can be determined by turning the device off and on, the user is encouraged to try to correct the interference by one or more of the following measures:

- Reorient or relocate the receiving antenna.
- Increase the separation between the device and receiver.
- Connect the device into an outlet on a circuit different from that to which the receiver is
- Consult the dealer or an experienced radio/TV technician for help.

The device has been evaluated to meet general RF exposure requirement. The device can be used in portable exposure condition without restriction.





This device complies with Industry Canada license-exempt RSS standard(s), Operation is subject to the following two conditions:

(1) This device may not cause interference, and

(2) This device must accept any interference, including interference that may cause undesired operation if the device.

IC: 21806-A1919

CAN ICES-3(B)/NMB-3(B)

Le présent appareil est conforme aux CNR d'Industrie Canada applicables aux appareils radioexempts de licence. L'exploitation est autorisée aux deux conditions suivantes :

(1) l'appareil ne doit pas produire de brouillage, et (2) l'utilisateur de l'appareil doit accepter tout brouillage radioélectrique subi, même si le brouillage est susceptible d'en compromettre le fonctionnement.

Under Industry Canada regulations, this radio transmitter may only operate using an antenna of a type and the maximum (or lesser) gain approved for the transmitter by Industry Canada. To reduce the potential of radio interference to other users, the antenna type and its gain should be so chosen that the equivalent isotopically radiated power (e.i.r.p.) is not more than that necessary for successful communication.

Conformément à la réglementation d'Industrie Canada, le présent émetteur radio peut fonctionner avec une antenne d'un type et d'un gain maximal (ou inférieur) approuvé pour l'émetteur per Industrie Canada. Dans le but de réduire les risques de brouillage radioélectrique à l'intention des autres utilisateurs, il faut choisir le type d'antenne et son gain de sorte que la puissance isotrope rayonnée équivalente (p.i.r.e.) ne dépasse pas l'intensité nécessaire à l'établissement d'une communication satisfaisante

07 Disposal and Recycling Information



The following symbol signifies that this device has to be disposed separately from ordinary household wastes at the end of its life. Please kindly be aware that this is your responsibility to dispose the electronic device at recycling centers so as to help conserve the natural resources.

08 Certifications and Safety Approvals



Hereby, Anhui Huami Information Technology Co., Ltd. declares that the radio device type A1919 is in compliance with Directive 2014/53/EU. The full text of the EU declaration of conformity is available at the following in

http://en.amazfit.com/support.html
For more regulatory information and product certification/compliance logos related to Amazfit T-Rex. Deserged to Regulatory on your Amazfit T-Rex.

09 Safety Notice

- The device is water resistant with a certified rating of SATM. This means that the device is resistant to rain and can be worn while showering. It may also be used in shallow-water activities, such as swimming in a pool.
- 2. Do not wear your watch during snorkeling, hot showers, hot springs, saunas (steam rooms), diving, underwater diving, water skiling, and other activities involving high-speed water currents.
 7. Places do not specify the watch beginning of the properties of the with a divided by the properties of the without pro
- Please do not operate the watch underwater. After submerging, dry it with a dry cloth before operating or charging.
- 4. The watch is not protected against chemical reagents, acidic or alkaline solutions, etc. Defects caused by liquid damages are not covered under the warranty.

10 Basic Parameters

Product model: A1919

Wireless connection: BT 5.0. BLE

Input: 5 V === 500 mA MAX

Frequency: 2402-2480 MHz

Max. Output: 0 dBm

Operating temperature: 0°C to 45°C

Water resistance rating: 5 ATM

Device requirements: Devices installed with Android 5.0 or iOS 10.0 or above OS versions

11 Warranty and Return Policy

The Amazfit Limited Warranty covers Amazfit products against manufacturing defects beginning on the original purchase date. The warranty period is 12 months or other period as the applicable consumer laws in the consumer's country of purchase require. Our warranty is in addition to rights provided by applicable consumer laws.

Official website: en.amazfit.com Support: support.amazfit.com